

OPTIONS

Mounting method

• to be grouted in

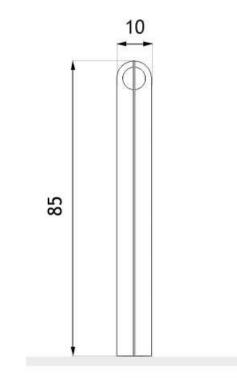
Fence mounts

- one-sided
- double-sided
- no

DESCRIPTION

The 01.081 pedestal features a contemporary design that stands out for its unique modern aesthetics. It is constructed from either stainless or black steel sheet. The structure of this post consists of two intersecting metal sheets, each with decoratively cut holes on the top section. The post is topped off with a distinctively rounded end. To install the 01.081 post, it is embedded in a concrete base. This model 01.081 will enhance the contemporary vibe of any urban setting.





wymiary podane w [cm]

GENERAL TECHNICAL DATA

Dimensions

- width: 4 in
- height from ground surface: 33 1/2 in
- height with anchor section: 49 ¹/₄ in

Materials

- carbon steel or stainless steel

ZANO



Product: Cross post Catalog number: 01.081 Designer: Mateusz Wełmiński

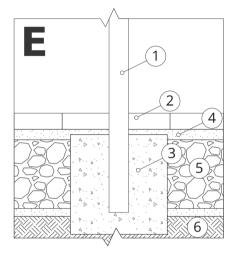
In accordance with the Polish Law on Copyright and Related Rights of 04.02.1994 (Offcial Journal of Laws No. 24, item 83, corrected: Journal of Laws No. 43, item 170) and in accordance with the EU copyright legislation including all EU directives and regulations on copyright, Zano Mirosław Zarotynski Company, reserves the copyright of drawings, descriptions, 3D models, renderings, graphics, content contained in offers, attachments to offers and all other documents. Its content is the intellectual property of ZANO Miroslaw Zarotinski company. The use of author's ideas, solutions, copying, distribution of photos, graphics or fragments of graphics, descriptive texts, for profit, without the permission of the author - ZANO Mirosław Zarotynski company - is prohibited and constitutes a copyright infringement and is punishable.

MOUNTING DIAGRAMS (E, F, G) FOR MOUNTING TO THE FOUNDATION

NOTE: The drawings do not reflect the actual dimensions of the foundation. These are only sample installation diagrams taking into account the type of anchoring and the material of the substrate to which to attach the furniture.

G

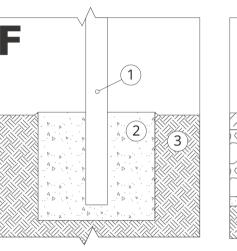
The size of the foundation depends on local foundation conditions.



INSTALLATION TO PAVING WITH FOUNDATION

Installation description

- 1. ZANO product
- 2. Stone paving / concrete paving / stone slabs / concrete slabs
- **3.** Sand ballast (approximately 2 4 cm)
- 4. Concrete foundation of C16/20 class (top surface of concrete 10 cm below paving surface)
- 5. Local land



MOUNTING TO CONCRETE FOUNDATION

Installation description

- 1. ZANO product
- 2. Concrete foundation of C16/20 class (top surface of concrete 10 cm below paving surface)
- 3. Local land

MOUNTING TO CONCRETE FOUNDATION

3

2

Installation description

- 1. ZANO product
- 2. Fixed restrained surface, such as concrete or asphalt
- Concrete foundation of C16/20 class (top surface of concrete 10 cm below paving surface)
- 4. Stone aggregate substructure
- 5. Sand ballast (approximately 2 4 cm)
- 6. Local land