

# OPTIONS

#### Mounting method

• to be grouted in

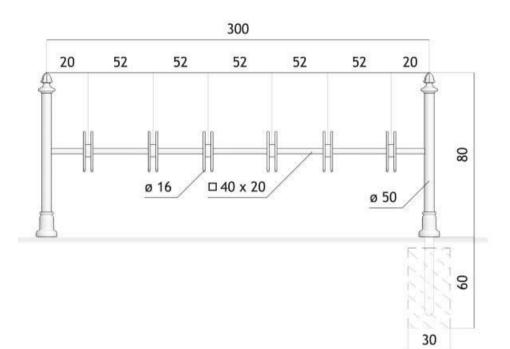
### Number of parking spaces

- spaces for 3 bicycles
- space for 4 bicycles
- spaces for 5 bicycles
- space for 6 bicycles
- space for 7 bicycles

## DESCRIPTION

The Lock 05.051 rack is part of our extensive range of tiered bike parking solutions. It supports unilateral bike attachment for anywhere between three to seven bikes, based on the model chosen. Aesthetically, the 05.051 model is part of our Retro ZANO collection, noted for its traditional design elements. Its construction utilizes two 01.055 posts, which are also available from our product lineup.





# **GENERAL TECHNICAL DATA**

#### **Dimensions**

- width: 19 3/4 in
- length: 118 in
- height from ground surface: 31 <sup>1</sup>/<sub>2</sub> in
- height with anchor section: 55 in

#### Materials

- iron castings
- steel tubes
- closed profiles



Product: Lock bicycle stand Catalog number: 05.051 , Designer: Tomasz Szpytma

ZANO

In accordance with the Polish Law on Copyright and Related Rights of 04.02.1994 (Offcial Journal of Laws No. 24, item 83, corrected: Journal of Laws No. 43, item 170) and in accordance with the EU copyright legislation including all EU directives and regulations on copyright, Zano Mirosław Zarotynski Company, reserves the copyright of drawings, descriptions, 3D models, renderings, graphics, content contained in offers, attachments to offers and all other documents. Its content is the intellectual property of ZANO Miroslaw Zarotinski company. The use of author's ideas, solutions, copying, distribution of photos, graphics or fragments of graphics, descriptive texts, for profit, without the permission of the author - ZANO Mirosław Zarotynski company - is prohibited and constitutes a copyright infringement and is punishable.

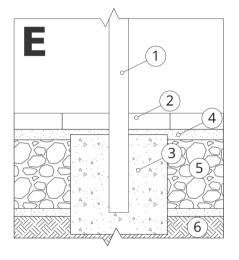
# 2/3

# MOUNTING DIAGRAMS (E, F, G) FOR MOUNTING TO THE FOUNDATION

NOTE: The drawings do not reflect the actual dimensions of the foundation. These are only sample installation diagrams taking into account the type of anchoring and the material of the substrate to which to attach the furniture.

G

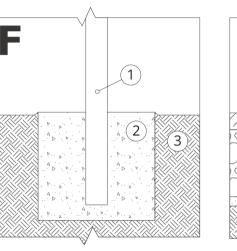
The size of the foundation depends on local foundation conditions.



# INSTALLATION TO PAVING WITH FOUNDATION

#### Installation description

- 1. ZANO product
- 2. Stone paving / concrete paving / stone slabs / concrete slabs
- **3.** Sand ballast (approximately 2 4 cm)
- 4. Concrete foundation of C16/20 class (top surface of concrete 10 cm below paving surface)
- 5. Local land



## MOUNTING TO CONCRETE FOUNDATION

#### Installation description

- 1. ZANO product
- 2. Concrete foundation of C16/20 class (top surface of concrete 10 cm below paving surface)
- 3. Local land

# MOUNTING TO CONCRETE FOUNDATION

3

2

#### Installation description

- 1. ZANO product
- 2. Fixed restrained surface, such as concrete or asphalt
- Concrete foundation of C16/20 class (top surface of concrete 10 cm below paving surface)
- 4. Stone aggregate substructure
- 5. Sand ballast (approximately 2 4 cm)
- 6. Local land