WAVE BICYCLE STAND 05.056.1.SC ZANO URBAN FURNITURE



# **OPTIONS**

## Mounting method

to be grouted in

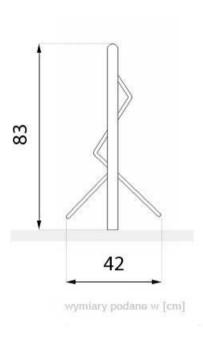
## **Number of parking spaces**

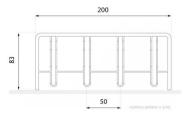
- spaces for 3 bicycles
- space for 4 bicycles
- spaces for 5 bicycles
- space for 6 bicycles
- space for 7 bicycles

# **DESCRIPTION**

Wave bike rack, a modern series design, features a bent steel tube frame with attached bar bike parking stands. Customers can specify the number of stands, with a minimum of three and a maximum of seven. The rack is securely installed into a concrete base to prevent any damage. Its contemporary design is frequently chosen for use in modern urban settings, though a classic style version is also available.

WAVE BICYCLE STAND 05.056.1.SC ZANO URBAN FURNITURE





# **GENERAL TECHNICAL DATA**

### **Dimensions**

- width: 16 <sup>1</sup>/<sub>2</sub> in - length: 78 <sup>3</sup>/<sub>4</sub> in

- height from ground surface: 32 <sup>3</sup>/<sub>4</sub> in - height with anchor section: 56 <sup>1</sup>/<sub>4</sub> in

#### Materials

- steel tubes

- steel bars

# ZANO



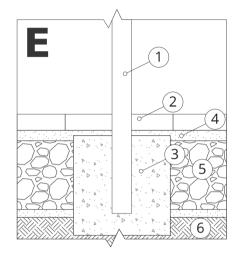
Product:
Wave bicycle stand
Catalog number:
05.056.1.SC

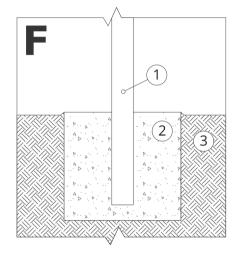
Designer: Tomasz Szpytma

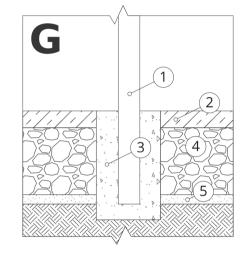
In accordance with the Polish Law on Copyright and Related Rights of 04.02.1994 (Official Journal of Laws No. 24, item 83, corrected: Journal of Laws No. 43, item 170) and in accordance with the EU copyright legislation including all EU directives and regulations on copyright , Zano Miroslaw Zarotynski Company, reserves the copyright of drawings, descriptions, 3D models, renderings, graphics, content contained in offers, attachments to offers and all other documents. Its content is the intellectual property of ZANO Miroslaw Zarotinski company. The use of author's ideas, solutions, copying, distribution of photos, graphics or fragments of graphics, descriptive texts, for profit, without the permission of the author - ZANO Miroslaw Zarotynski company - is prohibited and constitutes a copyright infringement and is punishable.

NOTE: The drawings do not reflect the actual dimensions of the foundation. These are only sample installation diagrams taking into account the type of anchoring and the material of the substrate to which to attach the furniture.

The size of the foundation depends on local foundation conditions.







# INSTALLATION TO PAVING WITH FOUNDATION

## Installation description

- 1. ZANO product
- **2.** Stone paving / concrete paving / stone slabs / concrete slabs
- **3.** Sand ballast (approximately 2 4 cm)
- **4.** Concrete foundation of C16/20 class (top surface of concrete 10 cm below paving surface)
- 5. Local land

# MOUNTING TO CONCRETE FOUNDATION

## Installation description

- 1. ZANO product
- Concrete foundation of C16/20 class (top surface of concrete 10 cm below paving surface)
- 3. Local land

# MOUNTING TO CONCRETE FOUNDATION

## Installation description

- 1. ZANO product
- **2.** Fixed restrained surface, such as concrete or asphalt
- 3. Concrete foundation of C16/20 class (top surface of concrete 10 cm below paving surface)
- 4. Stone aggregate substructure
- 5. Sand ballast (approximately 2 4 cm)
- 6. Local land