GIORNO POST 01.055 ZANO URBAN FURNITURE





## **OPTIONS**

## Mounting method

- to be grouted in
- pole mounted
- removable post

## Ears for chain attachment

- o no
- attachment of 1 chain (both sides)
- attachment of 1 chain (end)
- attachment of 2 chains (both sides)
- attachment of 2 chains (final)

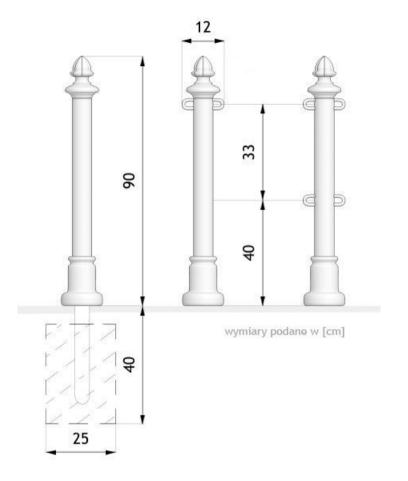
#### **Fence mounts**

- one-sided
- double-sided
- o no

## **DESCRIPTION**

The 01.055 post comes with two mounting choices. It can be permanently installed using a concrete base or fitted in a removable style, which includes setting the unit inside a cylinder mounted in the ground. The entire unit is then locked with a key. This post is ideal for use as a parking barrier. Moreover, the 02.055 post features the option to add extra chain holders.

GIORNO POST 01.055 ZANO URBAN FURNITURE



## **GENERAL TECHNICAL DATA**

#### **Dimensions**

- height from ground surface:  $35 \, ^{1}/_{2}$  in
- height with anchor section: 51 1/4 in


#### Materials

- cast iron
- steel tube: 60 mm

## Weight

- 31 lb

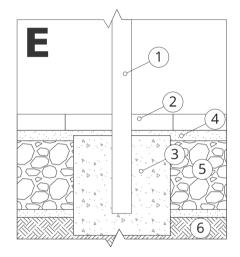
## ZANO

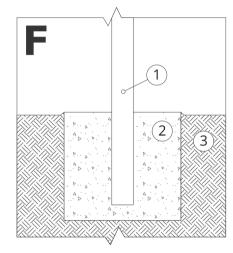


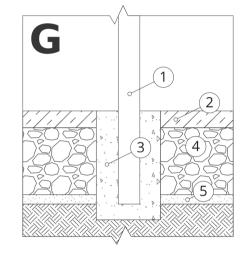
In accordance with the Polish Law on Copyright and Related Rights of 04.02.1994 (Official Journal of Laws No. 24, item 83, corrected: Journal of Laws No. 43, item 170) and in accordance with the EU copyright legislation including all EU directives and regulations on copyright, Zano Mirosław Zarotynski Company, reserves the copyright of drawings, descriptions, 3D models, renderings, graphics, content contained in offers, attachments to offers and all other documents. Its content is the intellectual property of ZANO Mirosław Zarotinski company. The use of author's ideas, solutions, copying, distribution of photos, graphics or fragments of graphics, descriptive texts, for profit, without the permission of the author - ZANO Mirosław Zarotynski company - is prohibited and constitutes a copyright infringement and is punishable.

NOTE: The drawings do not reflect the actual dimensions of the foundation. These are only sample installation diagrams taking into account the type of anchoring and the material of the substrate to which to attach the furniture.

The size of the foundation depends on local foundation conditions.







# INSTALLATION TO PAVING WITH FOUNDATION

### Installation description

- 1. ZANO product
- **2.** Stone paving / concrete paving / stone slabs / concrete slabs
- **3.** Sand ballast (approximately 2 4 cm)
- **4.** Concrete foundation of C16/20 class (top surface of concrete 10 cm below paving surface)
- 5. Local land

# MOUNTING TO CONCRETE FOUNDATION

### Installation description

- 1. ZANO product
- Concrete foundation of C16/20 class (top surface of concrete 10 cm below paving surface)
- 3. Local land

# MOUNTING TO CONCRETE FOUNDATION

### Installation description

- 1. ZANO product
- **2.** Fixed restrained surface, such as concrete or asphalt
- 3. Concrete foundation of C16/20 class (top surface of concrete 10 cm below paving surface)
- 4. Stone aggregate substructure
- 5. Sand ballast (approximately 2 4 cm)
- 6. Local land