LOTUS POST 01.083 ZANO URBAN FURNITURE



# population hatchage

## **OPTIONS**

### Mounting method

to be grouted in

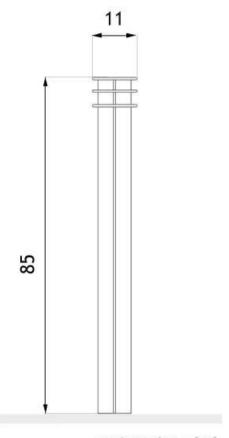
## **Fence mounts**

- one-sided
- double-sided
- o no

## **DESCRIPTION**

01.083 is a fence post featuring a distinctive design. Constructed from steel components, it stands out due to its precision craftsmanship and unique form. It is an appealing option compared to the standard parking posts on the market. This model is made from either black steel or stainless steel. Installation requires a concrete base. Additionally, there is an option to customize the color of the post from the available RAL color chart upon special request.

LOTUS POST 01.083 ZANO URBAN FURNITURE



wymiary podane w [cm]

# **GENERAL TECHNICAL DATA**

#### **Dimensions**

- width: 4 1/4 in
- height from ground surface: 33 1/2 in
- height with anchor section: 49 1/4 in

#### Materials

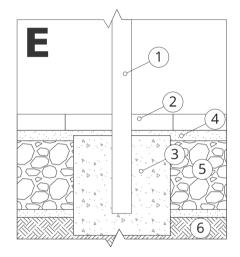
- carbon steel or stainless steel

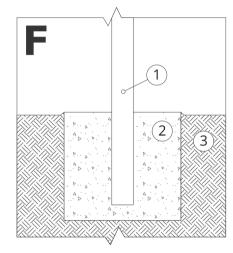
# ZANO

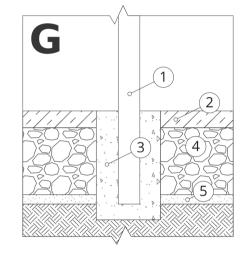
In accordance with the Polish Law on Copyright and Related Rights of 04.02.1994 (Offcial Journal of Laws No. 24, item 83, corrected: Journal of Laws No. 43, item 170) and in accordance with the EU copyright legislation including all EU directives and regulations on copyright, Zano Miroslaw Zarotynski Company, reserves the copyright of drawings, descriptions, 3D models, renderings, graphics, content contained in offers, attachments to offers and all other documents. Its content is the intellectual property of ZANO Miroslaw Zarotinski company. The use of author's ideas, solutions, copying, distribution of photos, graphics or fragments of graphics, descriptive texts, for profit, without the permission of the author - ZANO Miroslaw Zarotynski company - is prohibited and constitutes a copyright infringement and is punishable.

NOTE: The drawings do not reflect the actual dimensions of the foundation. These are only sample installation diagrams taking into account the type of anchoring and the material of the substrate to which to attach the furniture.

The size of the foundation depends on local foundation conditions.







# INSTALLATION TO PAVING WITH FOUNDATION

#### Installation description

- 1. ZANO product
- **2.** Stone paving / concrete paving / stone slabs / concrete slabs
- **3.** Sand ballast (approximately 2 4 cm)
- **4.** Concrete foundation of C16/20 class (top surface of concrete 10 cm below paving surface)
- 5. Local land

# MOUNTING TO CONCRETE FOUNDATION

#### Installation description

- 1. ZANO product
- Concrete foundation of C16/20 class (top surface of concrete 10 cm below paving surface)
- 3. Local land

# MOUNTING TO CONCRETE FOUNDATION

#### Installation description

- 1. ZANO product
- **2.** Fixed restrained surface, such as concrete or asphalt
- 3. Concrete foundation of C16/20 class (top surface of concrete 10 cm below paving surface)
- 4. Stone aggregate substructure
- 5. Sand ballast (approximately 2 4 cm)
- 6. Local land