FLASH SWIVEL LOUNGER 02.525.1 ZANO URBAN FURNITURE





OPTIONS

Seat and backrest

- European coniferous wood
- hardwood of European origin
- o oiled exotic wood
- o premium exotic wood

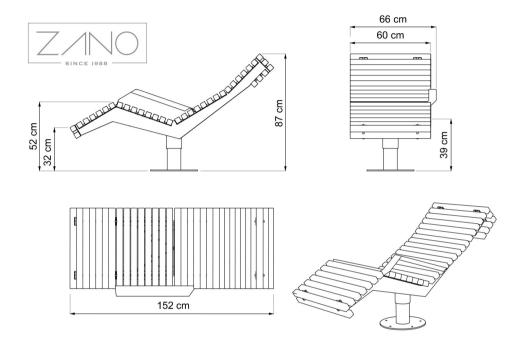
Mounting method

to screw

DESCRIPTION

The Flash swivel lounger is our offering for enhancing spaces such as squares, parks, or waterfront green areas. Its swivel base allows users to easily rotate towards the sun. The Flash lounger is a contemporary style bench from our popular Flash series, known for its ample wooden slats and remarkable craftsmanship. Constructed from either stainless steel or black steel, and premium wood types like spruce, pine, or upon request, exotic woods, it's secured firmly to the ground with anchors.

FLASH SWIVEL LOUNGER 02.525.1 ZANO URBAN FURNITURE



GENERAL TECHNICAL DATA

Dimensions

width: 26 in
 length: 59 ³/₄ in
 height: 34 ¹/₄ in

Materials

- wood
- stainless or carbon steel

Weight

- 174 lb

ZANO



Filipperaper

Product:
Flash swivel lounger
Catalog number: 02.525.1
Designer: Filip Babiarz

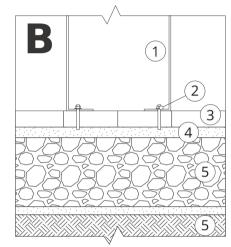
In accordance with the Polish Law on Copyright and Related Rights of 04.02.1994 (Official Journal of Laws No. 24, item 83, corrected: Journal of Laws No. 43, item 170) and in accordance with the EU copyright legislation including all EU directives and regulations on copyright, Zano Mirosław Zarotynski Company, reserves the copyright of drawings, descriptions, 3D models, renderings, graphics, content contained in offers, attachments to offers and all other documents. Its content is the intellectual property of ZANO Miroslaw Zarotinski company. The use of author's ideas, solutions, copying, distribution of photos, graphics or fragments of graphics, descriptive texts, for profit, without the permission of the author - ZANO Miroslaw Zarotynski company - is prohibited and constitutes a copyright infringement and is punishable.

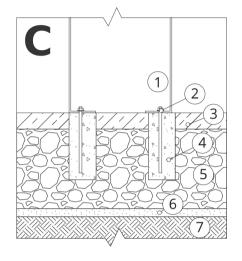
td>

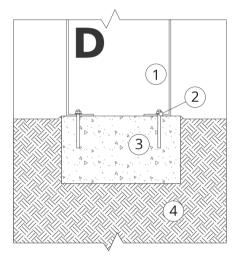
NOTE: The drawings do not reflect the actual dimensions of the foundation. These are only sample installation diagrams taking into account the type of anchoring and the material of the substrate to which to attach the furniture.

The size of the foundation depends on local foundation conditions.









INSTALLATION TO PAVING WITH FOUNDATION

Installation description

- 1. ZANO product
- 2. Quick-attachment / quickattachment or chemical anchor
- **3.** Stone paving / concrete paving / stone slabs / concrete slabs
- **4.** Sand ballast (approximately 2 4 cm)
- **5.** Stone aggregate substructure
- **6.** Concrete foundation of C16/20 class (top surface of concrete 10 cm below paving surface)
- 7. Local land

MOUNTING TO PAVING

Installation description

- 1. ZANO product
- 2. Quick-attachment / quickattachment or chemical anchor
- **3.** Stone paving / concrete paving / stone slabs / concrete slabs
- **4.** Sand ballast (approximately 2 4 cm)
- 5. Stone aggregate substructure
- 6. Local land

MOUNTING TO CONCRETE / ASPHALT

Installation description

- 1. ZANO product
- Quick-attachment / quickattachment or chemical anchor
- **3.** Fixed restrained surface, such as concrete or asphalt
- Concrete foundation of C16/20 class (top surface of concrete 10 cm below paving surface)
- 5. Stone aggregate substructure
- **6.** Sand ballast (approximately 2 4 cm)
- 7. Local land

MOUNTING TO CONCRETE FOUNDATION

Installation description

- 1. ZANO product
- **2.** Quick-attachment / quick-attachment or chemical anchor
- 3. Concrete foundation of C16/20 class (top surface of concrete 10 cm below paying surface)
- 4. Local land