ROCK POT 06.043.S ZANO URBAN FURNITURE





OPTIONS

Mounting method

- free-standing
- to screw

DESCRIPTION

The Rock pot stands out as a unique urban planter with a standout cubist design. Its structure ranges from square to rectangular based on the size. The planter's sides showcase a distinctive trapezoidal form. With its sleek design, this planter is perfectly suited for modern urban environments like plazas, parks, governmental buildings, museums, shopping malls, and art galleries. The planter is available in stainless steel and black-painted steel, and can be customized in any RAL color from our palette. Rock pots come in the following dimensions:

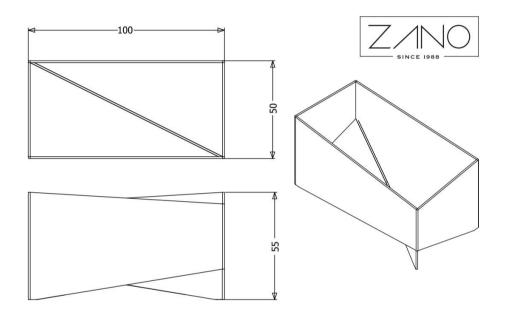
XS - 55 cm x 50 cm x 50 cm S - 55 cm x 50 cm x 100 cm M - 90 cm x 50 cm x 50 cm

L - 90 cm x 50 cm x 100 cm

XL - 55 cm x 100 cm x 100 cm

XXL - 90 cm x 100 cm x 100 cm

ROCK POT 06.043.S ZANO **URBAN FURNITURE**



GENERAL TECHNICAL DATA

Dimensions

- width: 19 ³/₄ in - length: 39 1/4 in - height: 21 3/4 in

Materials

- stainless steel or carbon steel

ZANO



Product: Rock pot Catalog number: 06.043.S Threwart Designer: Filip Babiarz

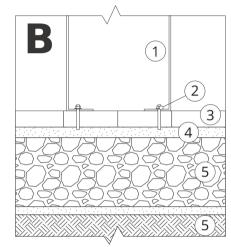
In accordance with the Polish Law on Copyright and Related Rights of 04.02.1994 (Official Journal of Laws No. 24, item 83, corrected: Journal of Laws No. 43, item 170) and in accordance with the EU copyright legislation including all EU directives and regulations on copyright, Zano Mirosław Zarotynski Company, reserves the copyright of drawings, descriptions, 3D models, renderings, graphics, content contained in offers, attachments to offers and all other documents. Its content is the intellectual property of ZANO Miroslaw Zarotinski company. The use of author's ideas, solutions, copying, distribution of photos, graphics or fragments of graphics, descriptive texts, for profit, without the permission of the author - ZANO Mirosław Zarotynski company - is prohibited and constitutes a copyright infringement and is punishable.

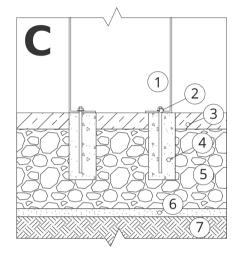
td>

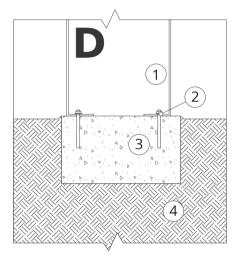
NOTE: The drawings do not reflect the actual dimensions of the foundation. These are only sample installation diagrams taking into account the type of anchoring and the material of the substrate to which to attach the furniture.

The size of the foundation depends on local foundation conditions.









INSTALLATION TO PAVING WITH FOUNDATION

Installation description

- 1. ZANO product
- 2. Quick-attachment / quickattachment or chemical anchor
- **3.** Stone paving / concrete paving / stone slabs / concrete slabs
- **4.** Sand ballast (approximately 2 4 cm)
- **5.** Stone aggregate substructure
- **6.** Concrete foundation of C16/20 class (top surface of concrete 10 cm below paving surface)
- 7. Local land

MOUNTING TO PAVING

Installation description

- 1. ZANO product
- 2. Quick-attachment / quickattachment or chemical anchor
- **3.** Stone paving / concrete paving / stone slabs / concrete slabs
- **4.** Sand ballast (approximately 2 4 cm)
- 5. Stone aggregate substructure
- 6. Local land

MOUNTING TO CONCRETE / ASPHALT

Installation description

- 1. ZANO product
- Quick-attachment / quickattachment or chemical anchor
- **3.** Fixed restrained surface, such as concrete or asphalt
- Concrete foundation of C16/20 class (top surface of concrete 10 cm below paving surface)
- 5. Stone aggregate substructure
- **6.** Sand ballast (approximately 2 4 cm)
- 7. Local land

MOUNTING TO CONCRETE FOUNDATION

Installation description

- 1. ZANO product
- **2.** Quick-attachment / quick-attachment or chemical anchor
- 3. Concrete foundation of C16/20 class (top surface of concrete 10 cm below paying surface)
- 4. Local land