

## **OPTIONS**

#### Housing

- European coniferous wood
- hardwood of European origin
- oiled exotic wood
- o premium exotic wood
- concrete
- HPL board

## Mounting method

to screw

#### **Ashtray**

with an ashtray

#### Contribution

galvanized sheet insert

## **DESCRIPTION**

The Altus four-compartment recycling bin is designed for sorting waste and combines aesthetic steel with premium wood in its construction. Customers can choose between structural steel coated with RAL paint or stainless steel, paired with either domestic or exotic wood finishes. This model features four sections, each equipped with a galvanized liner. For waste separation, users can either use just the liner or add disposable bags in designated recycling colors. The Altus bin is exceptionally practical, with each wooden slat featuring engraved labels that indicate the intended use of each compartment. Customization is available, allowing for the alteration of these labels according to customer preferences. The Altus recycling station can operate as a stand-alone unit, ideal for locations like shopping center walkways, or it can be securely mounted to the ground. Altus represents the modernity and sophistication of urban...





## **GENERAL TECHNICAL DATA**

#### **Dimensions**

- width: 15 in - height: 32 <sup>1</sup>/<sub>4</sub> in

## Capacity

- capacity: 14 1/2 gal

#### Materials

- stainless steel profiles
- galvanized sheet insert
- wooden planks

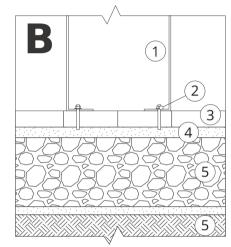
## ZANO

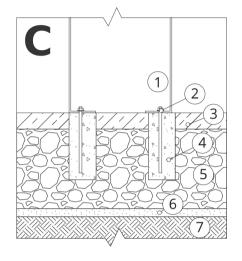
In accordance with the Polish Law on Copyright and Related Rights of 04.02.1994 (Official Journal of Laws No. 24, item 83, corrected: Journal of Laws No. 43, item 170) and in accordance with the EU copyright legislation including all EU directives and regulations on copyright, Zano Mirosław Zarotynski Company, reserves the copyright of drawings, descriptions, 3D models, renderings, graphics, content contained in offers, attachments to offers and all other documents. Its content is the intellectual property of ZANO Mirosław Zarotinski company. The use of author's ideas, solutions, copying, distribution of photos, graphics or fragments of graphics, descriptive texts, for profit, without the permission of the author - ZANO Mirosław Zarotynski company - is prohibited and constitutes a copyright infringement and is punishable.

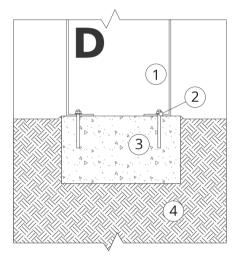
NOTE: The drawings do not reflect the actual dimensions of the foundation. These are only sample installation diagrams taking into account the type of anchoring and the material of the substrate to which to attach the furniture.

The size of the foundation depends on local foundation conditions.









## INSTALLATION TO PAVING WITH FOUNDATION

#### Installation description

- 1. ZANO product
- 2. Quick-attachment / quickattachment or chemical anchor
- **3.** Stone paving / concrete paving / stone slabs / concrete slabs
- **4.** Sand ballast (approximately 2 4 cm)
- **5.** Stone aggregate substructure
- **6.** Concrete foundation of C16/20 class (top surface of concrete 10 cm below paving surface)
- 7. Local land

## **MOUNTING TO PAVING**

#### Installation description

- 1. ZANO product
- 2. Quick-attachment / quickattachment or chemical anchor
- **3.** Stone paving / concrete paving / stone slabs / concrete slabs
- **4.** Sand ballast (approximately 2 4 cm)
- 5. Stone aggregate substructure
- 6. Local land

## MOUNTING TO CONCRETE / ASPHALT

#### Installation description

- 1. ZANO product
- Quick-attachment / quickattachment or chemical anchor
- **3.** Fixed restrained surface, such as concrete or asphalt
- Concrete foundation of C16/20 class (top surface of concrete 10 cm below paving surface)
- 5. Stone aggregate substructure
- **6.** Sand ballast (approximately 2 4 cm)
- 7. Local land

# MOUNTING TO CONCRETE FOUNDATION

#### Installation description

- 1. ZANO product
- **2.** Quick-attachment / quick-attachment or chemical anchor
- 3. Concrete foundation of C16/20 class (top surface of concrete 10 cm below paying surface)
- 4. Local land