

OPTIONS

Housing

- European coniferous wood
- hardwood of European origin
- oiled exotic wood
- premium exotic wood
- HPL board

Mounting method

to screw

Contribution

• galvanized sheet insert

DESCRIPTION

The Pavo recycling trash bin is an expanded fourcompartment iteration of the well-known urban trash bin. This enhancement allows it to cater to the latest standards in waste segregation mandates. Each section is purpose-built for one of the following: paper and cardboard, metals and plastics, glass, organic waste, and non-recyclable trash.

The standard model of this trash bin is crafted from stainless steel and exotic wood. However, options are available in carbon steel, which is galvanized and powdercoated, as well as in spruce or pine wood (these domestic woods are finished with varnish). Alternatively, the wood elements can be substituted with HPL laminate.





GENERAL TECHNICAL DATA

Dimensions

- width: 53 1/2 in
- height: 41 in
- depth: 11 3/4 in

Capacity

- number of containers: 4 pcs
- capacity of one container: 13 1/4 gal

Materials

- construction steel, wood
- container galvanized steel

Weight

- European coniferous wood: 317 lb
- hardwood of European origin: 344 lb

ZANO

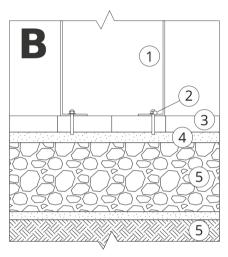


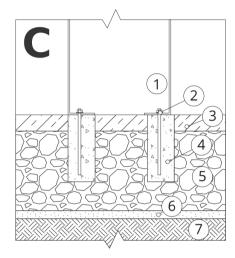
Product: Pavo recycling basket Catalog number: **15.463** Designer: Filip Babiarz

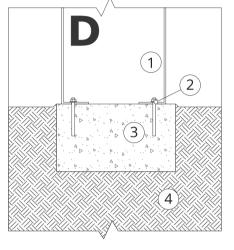
In accordance with the Polish Law on Copyright and Related Rights of 04.02.1994 (Official Journal of Laws No. 24, item 83, corrected: Journal of Laws No. 43, item 170) and in accordance with the EU copyright legislation including all EU directives and regulations on copyright , Zano Mirosław Zarotynski Company, reserves the copyright of drawings, descriptions, 3D models, renderings, graphics, content contained in offers, attachments to offers and all other documents. Its content is the intellectual property of ZANO Miroslaw Zarotinski company. The use of author's ideas, solutions, copying, distribution of photos, graphics or fragments of graphics, descriptive texts, for profit, without the permission of the author - ZANO Mirosław Zarotynski company - is prohibited and constitutes a copyright infringement and is punishable. NOTE: The drawings do not reflect the actual dimensions of the foundation. These are only sample installation diagrams taking into account the type of anchoring and the material of the substrate to which to attach the furniture.

The size of the foundation depends on local foundation conditions.









INSTALLATION TO PAVING WITH FOUNDATION

Installation description

- 1. ZANO product
- 2. Quick-attachment / quickattachment or chemical anchor
- **3.** Stone paving / concrete paving / stone slabs / concrete slabs
- 4. Sand ballast (approximately 2 4 cm)
- 5. Stone aggregate substructure
- 6. Concrete foundation of C16/20 class (top surface of concrete 10 cm below paving surface)
- 7. Local land

MOUNTING TO PAVING

Installation description

- 1. ZANO product
- 2. Quick-attachment / quickattachment or chemical anchor
- **3.** Stone paving / concrete paving / stone slabs / concrete slabs
- 4. Sand ballast (approximately 2 4 cm)
- 5. Stone aggregate substructure
- 6. Local land

MOUNTING TO CONCRETE / ASPHALT

Installation description

- 1. ZANO product
- 2. Quick-attachment / quickattachment or chemical anchor
- **3.** Fixed restrained surface, such as concrete or asphalt
- 4. Concrete foundation of C16/20 class (top surface of concrete 10 cm below paving surface)
- 5. Stone aggregate substructure
- 6. Sand ballast (approximately 2 4 cm)
- 7. Local land

MOUNTING TO CONCRETE FOUNDATION

Installation description

- 1. ZANO product
- 2. Quick-attachment / quickattachment or chemical anchor
- **3.** Concrete foundation of C16/20 class (top surface of concrete 10 cm below paving surface)
- 4. Local land