SCANDIK FLOWER POT 06.046.S ZANO URBAN FURNITURE





OPTIONS

Mounting method

- free-standing
- to screw

DESCRIPTION

Scandik flower pots complement our range of benches, urban tables, and solar stations. These modular units can be aligned in extended rows or arranged alongside any selected bench. Available in three sizes: S, M, and L, each variation maintains consistent height and depth, differing only in width. The design ensures that the benches match flawlessly with these flower pots in terms of height. Constructed from steel, our flower pots are offered in either stainless steel or carbon steel options, which are then galvanized and finished with a powder coating in any RAL color from our selection. We also accommodate special requests for any specific color mentioned during the purchase process.

SCANDIK FLOWER POT 06.046.S ZANO URBAN FURNITURE













td>

GENERAL TECHNICAL DATA

Dimensions

- width: 20 ¹/₄ in - height: 17 ¹/₄ in - depth: 20 ¹/₄ in

Materials

- steel: carbon or stainless

ZANO



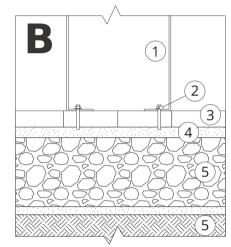
Product: Scandik flower pot Catalog number: **06.046.S Twone Zacus** Designer: Iwona Żaczek

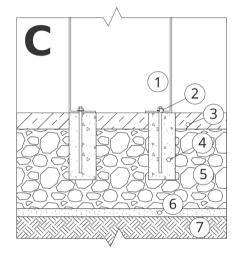
In accordance with the Polish Law on Copyright and Related Rights of 04.02.1994 (Official Journal of Laws No. 24, item 83, corrected: Journal of Laws No. 43, item 170) and in accordance with the EU copyright legislation including all EU directives and regulations on copyright, Zano Mirosław Zarotynski Company, reserves the copyright of drawings, descriptions, 3D models, renderings, graphics, content contained in offers, attachments to offers and all other documents. Its content is the intellectual property of ZANO Mirosław Zarotinski company. The use of author's ideas, solutions, copying, distribution of photos, graphics or fragments of graphics, descriptive texts, for profit, without the permission of the author - ZANO Mirosław Zarotynski company - is prohibited and constitutes a copyright infringement and is punishable.

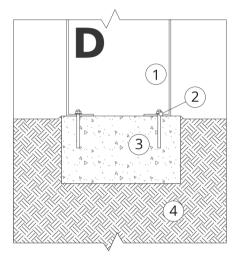
NOTE: The drawings do not reflect the actual dimensions of the foundation. These are only sample installation diagrams taking into account the type of anchoring and the material of the substrate to which to attach the furniture.

The size of the foundation depends on local foundation conditions.









INSTALLATION TO PAVING WITH FOUNDATION

Installation description

- 1. ZANO product
- 2. Quick-attachment / quickattachment or chemical anchor
- **3.** Stone paving / concrete paving / stone slabs / concrete slabs
- **4.** Sand ballast (approximately 2 4 cm)
- **5.** Stone aggregate substructure
- **6.** Concrete foundation of C16/20 class (top surface of concrete 10 cm below paving surface)
- 7. Local land

MOUNTING TO PAVING

Installation description

- 1. ZANO product
- 2. Quick-attachment / quickattachment or chemical anchor
- **3.** Stone paving / concrete paving / stone slabs / concrete slabs
- **4.** Sand ballast (approximately 2 4 cm)
- 5. Stone aggregate substructure
- 6. Local land

MOUNTING TO CONCRETE / ASPHALT

Installation description

- 1. ZANO product
- Quick-attachment / quickattachment or chemical anchor
- **3.** Fixed restrained surface, such as concrete or asphalt
- Concrete foundation of C16/20 class (top surface of concrete 10 cm below paving surface)
- 5. Stone aggregate substructure
- **6.** Sand ballast (approximately 2 4 cm)
- 7. Local land

MOUNTING TO CONCRETE FOUNDATION

Installation description

- 1. ZANO product
- **2.** Quick-attachment / quick-attachment or chemical anchor
- 3. Concrete foundation of C16/20 class (top surface of concrete 10 cm below paying surface)
- 4. Local land