SCANDIK 90° FLOWER POT 06.046.1 ZANO URBAN FURNITURE



OPTIONS

Mounting method

- free-standing
- to screw

DESCRIPTION

Scandik 90 degrees acts as a connector for aligning other pieces from the Scandik collection, such as pots and benches, at a right angle. This pot facilitates assembly at 90-degree junctions.

Similar to other pots in this series, it's crafted from steel. Options include stainless steel or carbon steel finished with a powder coating in any RAL color chosen by the client. The planter is anchored to the ground using expansion bolts.

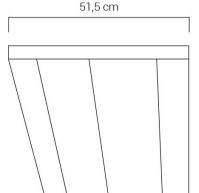


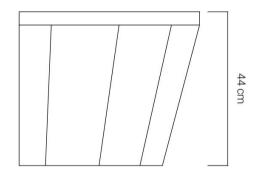




SCANDIK 90° FLOWER POT 06.046.1 ZANO URBAN FURNITURE













GENERAL TECHNICAL DATA

Dimensions

- width: 20 ¹/₄ in - height: 17 ¹/₄ in - depth: 20 ¹/₄ in

Materials

- steel: carbon or stainless

ZANO



Product:

Scandik 90° flower pot
Catalog number: 06.046.1
Designer: Iwona Żaczek

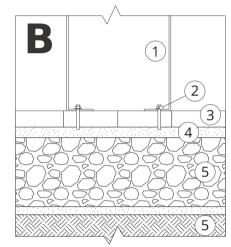
In accordance with the Polish Law on Copyright and Related Rights of 04.02.1994 (Official Journal of Laws No. 24, item 83, corrected: Journal of Laws No. 43, item 170) and in accordance with the EU copyright legislation including all EU directives and regulations on copyright, Zano Mirosław Zarotynski Company, reserves the copyright of drawings, descriptions, 3D models, renderings, graphics, content contained in offers, attachments to offers and all other documents. Its content is the intellectual property of ZANO Miroslaw Zarotinski company. The use of author's ideas, solutions, copying, distribution of photos, graphics or fragments of graphics, descriptive texts, for profit, without the permission of the author - ZANO Mirosław Zarotynski company - is prohibited and constitutes a copyright infringement and is punishable.

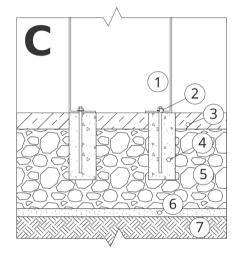
td>

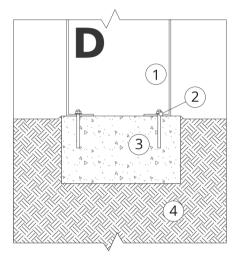
NOTE: The drawings do not reflect the actual dimensions of the foundation. These are only sample installation diagrams taking into account the type of anchoring and the material of the substrate to which to attach the furniture.

The size of the foundation depends on local foundation conditions.









INSTALLATION TO PAVING WITH FOUNDATION

Installation description

- 1. ZANO product
- 2. Quick-attachment / quickattachment or chemical anchor
- **3.** Stone paving / concrete paving / stone slabs / concrete slabs
- **4.** Sand ballast (approximately 2 4 cm)
- **5.** Stone aggregate substructure
- **6.** Concrete foundation of C16/20 class (top surface of concrete 10 cm below paving surface)
- 7. Local land

MOUNTING TO PAVING

Installation description

- 1. ZANO product
- 2. Quick-attachment / quickattachment or chemical anchor
- **3.** Stone paving / concrete paving / stone slabs / concrete slabs
- **4.** Sand ballast (approximately 2 4 cm)
- 5. Stone aggregate substructure
- 6. Local land

MOUNTING TO CONCRETE / ASPHALT

Installation description

- 1. ZANO product
- Quick-attachment / quickattachment or chemical anchor
- **3.** Fixed restrained surface, such as concrete or asphalt
- Concrete foundation of C16/20 class (top surface of concrete 10 cm below paving surface)
- 5. Stone aggregate substructure
- **6.** Sand ballast (approximately 2 4 cm)
- 7. Local land

MOUNTING TO CONCRETE FOUNDATION

Installation description

- 1. ZANO product
- **2.** Quick-attachment / quick-attachment or chemical anchor
- 3. Concrete foundation of C16/20 class (top surface of concrete 10 cm below paying surface)
- 4. Local land