STILO RECYCLING BIN 15.548.1 ZANO URBAN FURNITURE



OPTIONS

Mounting method

to screw

Contribution


galvanized sheet insert

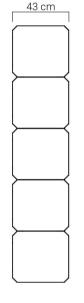
DESCRIPTION

Recycling trash can 15.548.1 features a curved construction made of carbon steel or stainless steel. Accessible from the top, it includes internal compartments. Upon request, customization is available - the black steel version can be powder coated in any hue from the RAL spectrum, with options for cut out, adhered, or etched lettering on stainless steel models. Installation of the bin is via screw-in method. This bin showcases a sleek, contemporary design, available in both single and multi-compartment configurations, with options to include a canopy or not.

STILO RECYCLING BIN 15.548.1 ZANO URBAN FURNITURE









GENERAL TECHNICAL DATA

Dimensions

- width: 76 ³/₄ in - height: 39 ³/₄ in - depth: 17 in

Capacity

- number of containers: 5 pcs

- capacity of one container: 18 1/4 gal

Materials

- container - galvanized steel

- construction - carbon or stainless steel

Weight

- 351 lb

ZANO



Product: Stilo Recycling Bin Catalog number: **15.548.1** Twone Zacur Designer: Iwona Żaczek

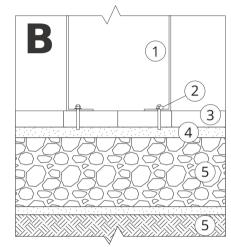
In accordance with the Polish Law on Copyright and Related Rights of 04.02.1994 (Offcial Journal of Laws No. 24, item 83, corrected: Journal of Laws No. 43, item 170) and in accordance with the EU copyright legislation including all EU directives and regulations on copyright , Zano Mirosław Zarotynski Company, reserves the copyright of drawings, descriptions, 3D models, renderings, graphics, content contained in offers, attachments to offers and all other documents. Its content is the intellectual property of ZANO Mirosław Zarotinski company. The use of author's ideas, solutions, copying, distribution of photos, graphics or fragments of graphics, descriptive texts, for profit, without the permission of the author - ZANO Mirosław Zarotynski company - is prohibited and constitutes a copyright infringement and is punishable.

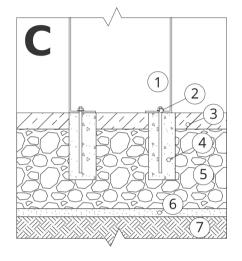
td>

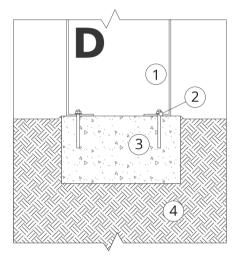
NOTE: The drawings do not reflect the actual dimensions of the foundation. These are only sample installation diagrams taking into account the type of anchoring and the material of the substrate to which to attach the furniture.

The size of the foundation depends on local foundation conditions.









INSTALLATION TO PAVING WITH FOUNDATION

Installation description

- 1. ZANO product
- 2. Quick-attachment / quickattachment or chemical anchor
- **3.** Stone paving / concrete paving / stone slabs / concrete slabs
- **4.** Sand ballast (approximately 2 4 cm)
- **5.** Stone aggregate substructure
- **6.** Concrete foundation of C16/20 class (top surface of concrete 10 cm below paving surface)
- 7. Local land

MOUNTING TO PAVING

Installation description

- 1. ZANO product
- 2. Quick-attachment / quickattachment or chemical anchor
- **3.** Stone paving / concrete paving / stone slabs / concrete slabs
- **4.** Sand ballast (approximately 2 4 cm)
- 5. Stone aggregate substructure
- 6. Local land

MOUNTING TO CONCRETE / ASPHALT

Installation description

- 1. ZANO product
- Quick-attachment / quickattachment or chemical anchor
- **3.** Fixed restrained surface, such as concrete or asphalt
- Concrete foundation of C16/20 class (top surface of concrete 10 cm below paving surface)
- 5. Stone aggregate substructure
- **6.** Sand ballast (approximately 2 4 cm)
- 7. Local land

MOUNTING TO CONCRETE FOUNDATION

Installation description

- 1. ZANO product
- **2.** Quick-attachment / quick-attachment or chemical anchor
- 3. Concrete foundation of C16/20 class (top surface of concrete 10 cm below paying surface)
- 4. Local land