TUBUS BASKET 03.053.6 ZANO URBAN FURNITURE



OPTIONS

Housing

- European coniferous wood
- hardwood of European origin
- o oiled exotic wood
- o premium exotic wood

Mounting method

to screw

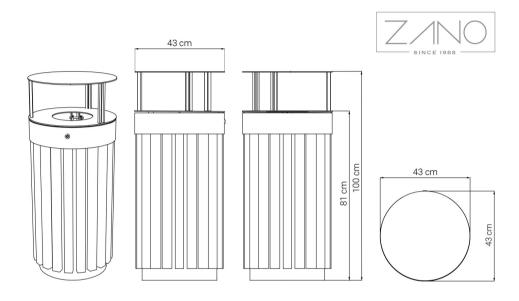
Contribution

- galvanized sheet insert
- insert from galvanized sheet painted

DESCRIPTION

The Tubus basket 03.053.6 features a canopy and comes in a version that lacks an ashtray. Its roofed lid can be opened, and it includes a detachable galvanized sheet metal insert, which can also be painted in any RAL color that the customer chooses. Its construction incorporates steel and wooden slats. Customers can select either stainless steel or carbon steel, which is galvanized and finished in a RAL color. The wood employed is varnished coniferous wood from Europe. Optionally, at an additional cost, customers can opt for exotic wood, which is treated with an oil-based protector.

TUBUS BASKET 03.053.6 ZANO URBAN FURNITURE



GENERAL TECHNICAL DATA

Dimensions

- width: 17 in - height: 39 ¹/₄ in - depth: 17 in

Capacity

- capacity: 17 1/4 gal

Materials

- stainless steel or carbon steel

- insert made of powder-coated galvanized sheet metal

ZANO



Product: Tubus basket
Catalog number: 03.053.6

Thoma Zacul Designer: Iwona Żaczek

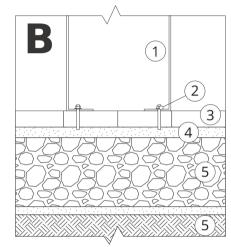
In accordance with the Polish Law on Copyright and Related Rights of 04.02.1994 (Official Journal of Laws No. 24, item 83, corrected: Journal of Laws No. 43, item 170) and in accordance with the EU copyright legislation including all EU directives and regulations on copyright , Zano Mirosław Zarotynski Company, reserves the copyright of drawings, descriptions, 3D models, renderings, graphics, content contained in offers, attachments to offers and all other documents. Its content is the intellectual property of ZANO Mirosław Zarotinski company. The use of author's ideas, solutions, copying, distribution of photos, graphics or fragments of graphics, descriptive texts, for profit, without the permission of the author - ZANO Mirosław Zarotynski company - is prohibited and constitutes a copyright infringement and is punishable.

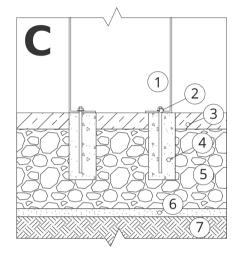
td>

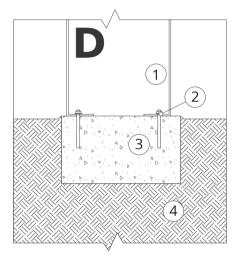
NOTE: The drawings do not reflect the actual dimensions of the foundation. These are only sample installation diagrams taking into account the type of anchoring and the material of the substrate to which to attach the furniture.

The size of the foundation depends on local foundation conditions.









INSTALLATION TO PAVING WITH FOUNDATION

Installation description

- 1. ZANO product
- 2. Quick-attachment / quickattachment or chemical anchor
- **3.** Stone paving / concrete paving / stone slabs / concrete slabs
- **4.** Sand ballast (approximately 2 4 cm)
- **5.** Stone aggregate substructure
- **6.** Concrete foundation of C16/20 class (top surface of concrete 10 cm below paving surface)
- 7. Local land

MOUNTING TO PAVING

Installation description

- 1. ZANO product
- 2. Quick-attachment / quickattachment or chemical anchor
- **3.** Stone paving / concrete paving / stone slabs / concrete slabs
- **4.** Sand ballast (approximately 2 4 cm)
- 5. Stone aggregate substructure
- 6. Local land

MOUNTING TO CONCRETE / ASPHALT

Installation description

- 1. ZANO product
- Quick-attachment / quickattachment or chemical anchor
- **3.** Fixed restrained surface, such as concrete or asphalt
- Concrete foundation of C16/20 class (top surface of concrete 10 cm below paving surface)
- 5. Stone aggregate substructure
- **6.** Sand ballast (approximately 2 4 cm)
- 7. Local land

MOUNTING TO CONCRETE FOUNDATION

Installation description

- 1. ZANO product
- **2.** Quick-attachment / quick-attachment or chemical anchor
- 3. Concrete foundation of C16/20 class (top surface of concrete 10 cm below paying surface)
- 4. Local land