TUBUS ASHTRAY BASKET 03.053.5 ZANO URBAN FURNITURE





OPTIONS

Mounting method

to screw

Ashtray

with an ashtray

Contribution

- galvanized sheet insert
- insert from galvanized sheet painted

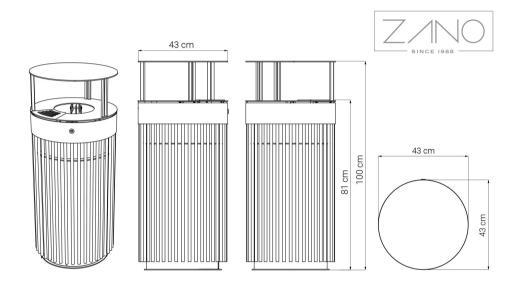
DESCRIPTION

Tubus Trashcan 03.053.5 is a model of the **garbage bin** featuring an integrated ashtray and canopy.

This bin's framework is crafted from stainless steel. The body of the bin is encircled by steel rods, imparting a sense of lightness and distinctiveness. Optionally, the bin can also be constructed from carbon steel, galvanized, and finished with a powder coating in a specified RAL color.

The bin's top is angled backwards, providing access to the inner liner, which is removable.

The bin is anchored to the ground using wall plugs. Alternatively, it can be configured as a stand-alone unit. TUBUS ASHTRAY BASKET 03.053.5 ZANO URBAN FURNITURE



GENERAL TECHNICAL DATA

Weight

- 130 lb

Dimensions

- width: 17 in - height: 39 ¹/₄ in - depth: 17 in

Capacity

- capacity: 16 3/4 gal

Materials

- construction stainless steel or carbon steel
- insert galvanized sheet metal

ZANO



Product:

Tubus ashtray basket

Catalog number: 03.053.5

Designer: Iwona Zaczek

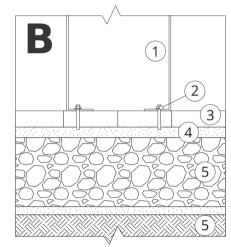
In accordance with the Polish Law on Copyright and Related Rights of 04.02.1994 (Official Journal of Laws No. 24, item 83, corrected: Journal of Laws No. 43, item 170) and in accordance with the EU copyright legislation including all EU directives and regulations on copyright, Zano Mirosław Zarotynski Company, reserves the copyright of drawings, descriptions, 3D models, renderings, graphics, content contained in offers, attachments to offers and all other documents. Its content is the intellectual property of ZANO Miroslaw Zarotinski company. The use of author's ideas, solutions, copying, distribution of photos, graphics or fragments of graphics, descriptive texts, for profit, without the permission of the author - ZANO Mirosław Zarotynski company - is prohibited and constitutes a copyright infringement and is punishable.

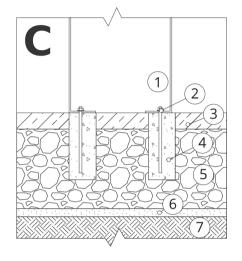
td>

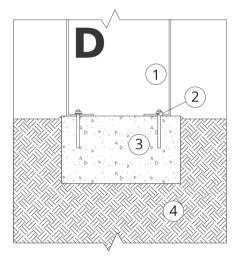
NOTE: The drawings do not reflect the actual dimensions of the foundation. These are only sample installation diagrams taking into account the type of anchoring and the material of the substrate to which to attach the furniture.

The size of the foundation depends on local foundation conditions.









INSTALLATION TO PAVING WITH FOUNDATION

Installation description

- 1. ZANO product
- 2. Quick-attachment / quickattachment or chemical anchor
- **3.** Stone paving / concrete paving / stone slabs / concrete slabs
- **4.** Sand ballast (approximately 2 4 cm)
- **5.** Stone aggregate substructure
- **6.** Concrete foundation of C16/20 class (top surface of concrete 10 cm below paving surface)
- 7. Local land

MOUNTING TO PAVING

Installation description

- 1. ZANO product
- 2. Quick-attachment / quickattachment or chemical anchor
- **3.** Stone paving / concrete paving / stone slabs / concrete slabs
- **4.** Sand ballast (approximately 2 4 cm)
- 5. Stone aggregate substructure
- 6. Local land

MOUNTING TO CONCRETE / ASPHALT

Installation description

- 1. ZANO product
- Quick-attachment / quickattachment or chemical anchor
- **3.** Fixed restrained surface, such as concrete or asphalt
- Concrete foundation of C16/20 class (top surface of concrete 10 cm below paving surface)
- 5. Stone aggregate substructure
- **6.** Sand ballast (approximately 2 4 cm)
- 7. Local land

MOUNTING TO CONCRETE FOUNDATION

Installation description

- 1. ZANO product
- **2.** Quick-attachment / quick-attachment or chemical anchor
- 3. Concrete foundation of C16/20 class (top surface of concrete 10 cm below paying surface)
- 4. Local land